Data Sheet – BASrouterLX



BASrouterLX — High-Performance BACnet[®] Router with Diagnostic Capabilities

The BASrouterLX is a high-performance BACnet router providing stand-alone routing between BACnet networks such as BACnet/IP, BACnet Ethernet (ISO 8802-3), and BACnet MS/TP. Besides its high-speed processor, it has advanced features such as MS/TP Backbone, Backward Routing, Allowlist option for enhanced security, MS/TP slave proxy support (allowing autodiscovery of MS/TP slaves) and MS/TP frame

capture and storage for use with Wireshark[®]. As a BBMD, up to 50 BDT and 147 FDR entries can be supported. The BASrouterLX has two physical communication ports — a 10/100 Mbps BACnet/ IP Ethernet port and an optically-isolated EIA-485 port for MS/TP. Router configuration is accomplished via web pages.



Versatile Routing Between ...

- BACnet/IP and BACnet MS/TP
- BACnet Ethernet and BACnet MS/TP
- BACnet/IP and BACnet Ethernet
- BACnet/IP and BACnet Ethernet and BACnet MS/TP
- Two BACnet/IP networks (between two UDP ports)

IP Network Support

- Web server for commissioning and troubleshooting
- MS/TP capture using Wireshark®
- BACnet/IP Broadcast Management Device (BBMD)
- Foreign Device Registration (FDR)

Flexible Communications

- 10/100 Mbps Ethernet with auto-negotiation and Auto-MDIX
- Supports MS/TP slave auto-discovery and proxy
- MS/TP Backbone
- Backward Routing
- Allowlist
- Optically-isolated MS/TP port
- MS/TP baud rates range from 9.6–115.2 kbps

Convenient Installation

- 24 VAC/VDC (± 10%), 47–63 Hz input voltage
- Din-rail mount (BASRTLX-B) or panel mount (BASRTLX-B/P)

BASrouterLX — High-Performance BACnet[®] Router

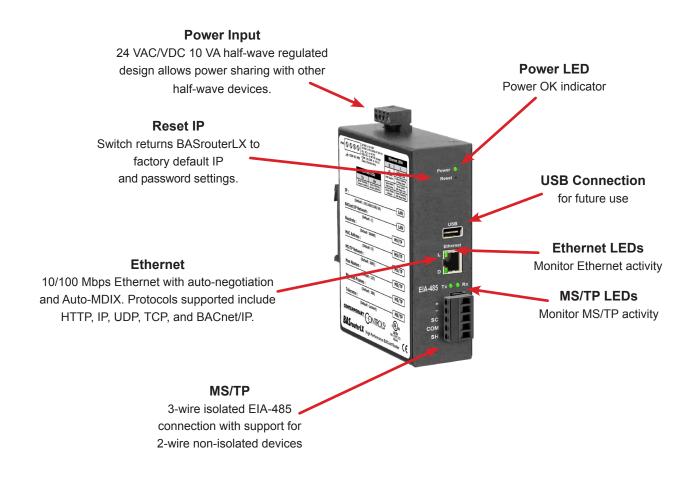
The BASrouterLX is housed in a metal case available as 35-mm DIN-rail mount (BASRTLX-B) or Panel mount (BASRTLX-B/P) model. It is powered from a 24 VAC/VDC (± 10%) source. Its half-wave rectified power supply allows sharing of power with other half-wave devices. There are two ports on the unit — one Ethernet and one EIA-485.

The optically-isolated EIA-485 serial port allows for connection to either 2-wire or 3-wire MS/TP networks using a removable 5-pin terminal block. Up to 31 full-load or 62 half-load EIA-485 devices can share the serial bus at data rates between 9.6 and 115.2 kbps. Internal jumpers provide 120Ω termination and bias. These jumpers can be removed for mid-span installations.

The Ethernet port offers a shielded RJ-45 connector. Through auto-negotiation and Auto-MDIX, it automatically matches connections to the attached equipment. Thus, either CAT5 straight-through or crossover cable can be used to attach to the BACnet/IP network at either 10 or 100 Mbps.

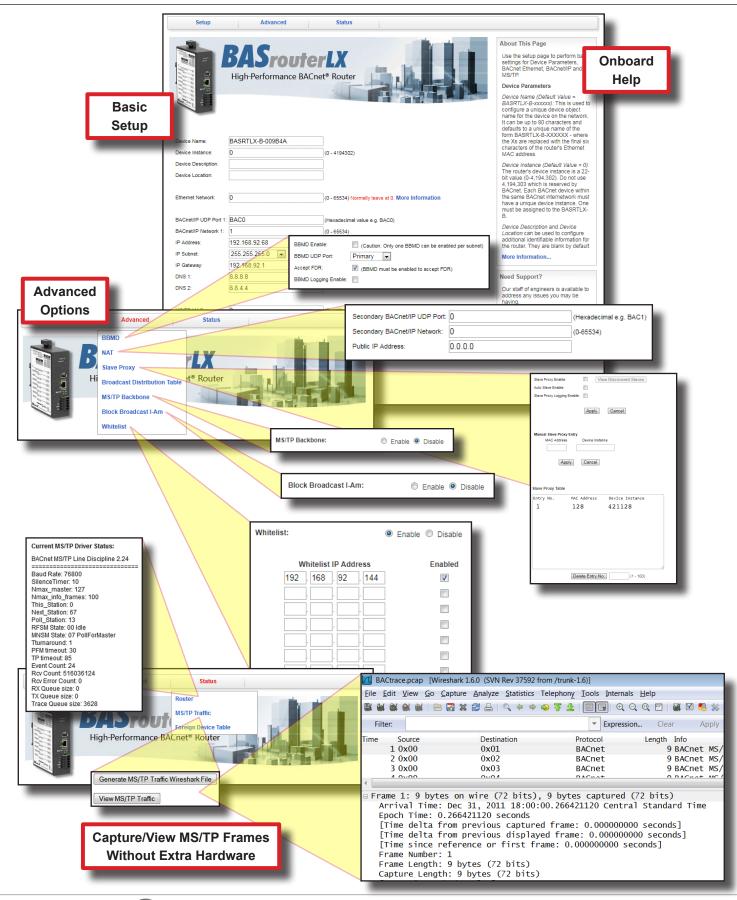
MS/TP slave devices do not participate in token passing but can be made assessable throughout the complete MS/TP address range using either Manual Slave Address Binding or Automatic Slave Discovery. Once they are known, the BASrouterLX functions as their proxy.

A resident web server allows for commissioning, and troubleshooting via a standard web browser. A reset switch is provided on the router to return the unit to the factory default IP and password settings. Five LEDs are provided. The power LED indicates that proper power is being provided. Two Ethernet LEDs indicate link status, data activity, data rate and duplex. Two EIA-485 LEDs indicate transmission and reception of data.



Data Sheet – BASrouterLX

Web Page Configuration, Status and Diagnostics



Setup — System Settings

CONTEMPORARY				
Setup	Advanced	Status		
	BASrout High-Performance BA		About This Page Use the setup page to perform basic settings for Device Parameters, BACnet Ethermet, BACnet/IP and MS/TP. Device Parameters Device Name (Default Value = BASRTLX-B-xxxxx): This is used to configure a unique device object name for the device on the network. It can be up to 80 characters and defaults to a unique name of the	
Device Name: Device Instance:	BASRTLX-B-009B4A	(0 - 4194302)	form BASRTLX-B-XXXXXX - where the Xs are replaced with the final six characters of the router's Ethernet MAC address.	
Device Description: Device Location:			Device Instance (Default Value = 0): The router's device instance is a 22- bit value (0-4, 194, 302). Do not use 4, 194, 303 which is reserved by DACRAF Each Poch device within	
Ethernet Network:	0	(0 - 65534) Normally leave at 0. More Information	BACnet. Each BACnet device within the same BACnet internetwork must have a unique device instance. One must be assigned to the BASRTLX-	
BACnet/IP UDP Port 1	BACO	(Hexadecimal value e.g. BAC0)	В.	
BACnet/IP Network 1: IP Address:	1 192.168.92.68	(0 - 65534)	Device Description and Device Location can be used to configure additional identifiable information for the router. They are blank by default	
IP Subnet:	255.255.255.0 🔻		More Information	
IP Gateway:	192.168.92.1		More information	
DNS 1:	8.8.8.8		Need Support?	
DNS 2:	8.8.4.4		Our staff of engineers is available to address any issues you may be having.	
MS/TP MAC:	0	(0 - 127)	Please visit our website for more	
MS/TP Network	2001	(1 - 65534)	information.	
Max Masters:	127	(1 - 127)		
Max Info Frames:	100	(1 - 100)		
MS/TP Baudrate:	38400 💌			
MS/TP Tolerance:	◎ Strict			
	Apply Cancel			
	©20	12-2017 Contemporary Control Systems, Inc. All rights reserved.	1	

Setup — System Settings

Device Parameters	Default Value	Description
Device Name	BASRTLX-Bxxxxxx	The unique default value ends with the last 6 characters of the unit's Ethernet MAC address. You can edit it to be up to 20 characters. This value must be unique throughout the entire BACnet network. By default this value is unique by using the device's ethernet MAC address in the device name.
Device Instance	0	The router device instance is a 22-bit decimal value (0–4,194,302). This value must be unique throughout the BACnet network.
Device Description		If you wish, enter a brief description. This entry is optional.
Device Location		If you wish, specify a location for the device. This entry is optional.
BACnet Ethernet Parameter	Default Value	Description
BACnet Ethernet Network	0	16-bit decimal value (1–65534). Each BACnet network, regardless of technology, must have a unique network number, including BACnet Ethernet. By retaining the default value of 0, BACnet Ethernet routing is disabled — bu not BACnet/IP routing.
BACnet/IP Parameters	Default Value	Description
BACnet/IP UDP Port 1	BAC0	16-bit hex value (0–FFFF) is set to BAC0 as the default value and should be used. All BACnet/IP devices on the same BACnet network must have the same UDP port assignment. For other assignments choose ports in the range from BAC1 to BACF while verifying that these ports are available.
BACnet/IP Network 1	1	16-bit decimal value (1–65534). Each BACnet network, regardless of technology, must have a unique network number. It is recommended that all subnets of the same BACnet/IP network be given the same BACnet network number as well.
IP Address	192.168.92.68	IP address in dotted decimal format. Select a valid address in the range from 0.0.0.1 through 255.255.255.254.
IP Subnet	255.255.255.0	The default value is 255.255.255.0 in the dotted decimal format. All devices on the same subnet which communicate via BACnet/IP should use the same subnet mask.
IP Gateway	192.168.92.1	IP Gateway address in dotted decimal format. Select a valid address in the range from 0.0.0.0 through 255.255.255.254.
MS/TP Parameters	Default Value	Description
MS/TP MAC Address	0	Decimal value (0–127) represents the MAC address of the router's MS/TP port. Lower MAC address numbers are preferred.
MS/TP Network	2001	16-bit decimal value (1–65535). Each BACnet network, regardless of technology, must have a unique network number.
Max Masters	127	This 8-bit decimal value (1–127) represents the highest master MAC address in the MS/TP network. If the highest value MAC address is unknown or if additional devices are to be added in the future above the current highest MAC address, use the default setting of 127.
Max Info Frames	100	This is the maximum number of messages (1–100) that can be routed onto the MS/TP network by the router per token pass. Values above 20 are typical.
MS/TP Baud Rate	38400	The baud rate of the MS/TP network can be 9600, 19200, 38400, 57600, 76800 or 115200 bps. All MS/TP devices on the same MS/TP network must use the same baud rate. Auto-bauding devices will set their baud rates to that of the BASrouterLX.
MS/TP Tolerance	Lenient	Affects the degree to which interoperability with devices is successful. Lenient option causes less efficient traffic but optimises interoperability.

Note: To disable BACnet/IP functionality on the router, set values for BACnet/IP UDP Port 1 and BACnet/IP Network 1 on the Setup page along with the Secondary BACnet/IP UDP Port and Secondary BACnet/IP Network on the NAT page under the Advanced tab to 0.

Setup — Setting Date and Time

Set the **Year**, **Month** and **Day** as well as the **Hours**, **Minutes** and **Seconds**. The current date and time is appended to MS/TP captures that are viewed using Wireshark. Note that date and time settings are not retained after power is removed from the unit.

Setup — Username and Password

Change the **Username** and **Password** to access the BASRTLX-B webpage. Each string must be between 5 and 63 alphanumeric characters — and is case sensitive.

Setup — Configure Upload/Download

Router settings can be uploaded or downloaded to and from your PC. Click on the **Browse...** button to select the configuration file from your computer and then click **Upload** to upload it to the router. The router will check the file and if it is a valid configuration file, the router will reboot the router using the settings from the uploaded file.

By clicking on **Save**, the current router configuration is saved to your PC.

Setup — Firmware Upload

New firmware can be uploaded to the BASrouterLX. Click on the **Browse...** button to select the firmware file from your PC, then press **Upload**.

NOTE: The firmware filename should not be changed and used as provided by Contemporary Controls.

Set Date						
Year (YYYY)	Month (MM)	Day (DD)	Select Config	guration File to Upload :		Browse
2013	4	11				
					Upload	Cancel
Set Time						
Hours (hh)	Minutes (mm)	Secs (ss)				
09	44	25				
			Save Configu	ration File to PC :	Save	
	Apply	ancel				
			-			
				Username:		
				Password:		
t Firmware File to Upload :		Browse_		Confirm Password:		
		\	, 			
	Upload	Cancel				
						-
				Ap	Cancel	



Advanced — BACnet/IP Broadcast Management Device (BBMD)

Parameters	Default Value	Description
BBMD Enable	Unchecked	Check to enable BACnet/IP Broadcast Management Device (BBMD) which normally will also allow Foreign Device Registration (FDR).
BBMD UDP Port	Primary	Normally the primary port is selected. The secondary port is used in very special applications with NAT routing.
Accept FDR	Checked	Uncheck to disable foreign devices from registering with this router. Both BBMD Enable and Accept FDR must be checked to allow Foreign Device Registration.

Advanced — Network Address Translation (NAT)

Parameters	Default Value	Description
Secondary BACnet/IP UDP Port	0000	Enter secondary UDP port as a 16-bit hex value (0-FFFF) when operating with two BACnet/IP networks. In this case use BAC1 if it is available.
Secondary BACnet/IP Net	0	Assign a network number unique from all other BACnet networks.
Public IP Address	0.0.0.0	If the BASrouterLX is being accessed through a NAT router then you'll need to enter the public IP address of the NAT router here. If not, leave this value at the default setting of 0.0.0.0.

BBMD Enable: BBMD UDP Port:	Caution: Only one BBMD can be enabled per subnet) Primary
Accept FDR:	(BBMD must be enabled to accept FDR)
BBMD Logging Enable:	\checkmark
	Apply Cancel

Secondary BACnet/IP UDP Port:	0000		(Hexadecimal e.g. BAC1)
Secondary BACnet/IP Network:	0		(1-65534)
Public IP Address:	0.0.0.0		
	Apply	Cancel	



Advanced — Slave Proxy

Parameters	Default Value	Description
Slave Proxy Enable	Off	When enabled, the router will proxy MS/TP slave devices for clients. Slaves can be discovered (when Auto Slave is enabled) and you can also manually enter information about the slaves. When Auto Slave is disabled, MS/TP slaves must be manually configured.
Auto Slave Enable	Off	When enabled, MS/TP slaves will be automatically discovered — if Slave Proxy has first been enabled.
Auto Slave Table		This table lists the slaves that have been automatically discovered. To view the table, click View Auto Slaves.
Manual Slave Proxy Entry		Enter the MAC address, Device Instance, Vendor ID and Max APDU for each slave device and then click Apply.
Manual Slave Table		This table lists the slaves that have been manually entered.

Advanced — Broadcast Distribution Table (BDT)

Table or Screen Name	Default Value	Description
BBMD IP Address		Enter the IP address of every BBMD device on the internetwork except for this router. These entries will appear in the Broadcast Distribution Table. Up to 50 entries can be made.
Broadcast Distribution Mask	255.255.255.255	Use the default setting in almost all cases. If the IP router can pass broadcast messages, enter the same mask as the IP router.
Broadcast Distribution Table (BDT)		This table lists the IP addresses and broadcast distribution masks of

This table lists the IP addresses and broadcast distribution masks of all the other BBMDs located on the network. Entries can be deleted by entering the entry number and clicking on Delete Entry No. button.

Slave Proxy Enable: Auto Slave Enable: Slave Proxy Logging Ena	View Discovered Slaves
Manual Slave Proxy En MAC Address	try Device Instance
Apply Slave Proxy Table	Cancel
Entry No. MP	C Address Device Instance 8 421128
	Delete Entry No: (1 - 100)

Mask		BBMD IP Addr
55.255.255 🔻	255.255.255.255 🔻	
cel	Cancel	(
		Broadcast Distribut
Distribution Mask	Address	Entry No.
255.255.255.255	2.168.3.3	1
255.255.255.255	2.168.4.3	2
255.255.255.255	2.168.5.3	3
3 255.255.255.255	2.168.6.3	4
		Delete Entry No



Advanced - MS/TP Backbone

MS/TP backbone allows BACnet communication to occur in some special cases, for example when two routers are connected via MS/TP. The BACnet/IP devices on either side of the routers in this case have no

idea of the MS/TP link in between and this can result in the messages being dropped because of smaller size of the Max APDU on the MS/TP side. Enabling this feature allows the BACnet/IP devices to work properly.

MS/TP Backbone:	Enable Oisable
-----------------	----------------

Advanced - Broadcast I-Am

In normal operation, the router forwards broadcast I-Am messages received from the BACnet/IP side to the BACnet/MSTP side. For MS/TP devices with small memory, this may cause an issue if they receive a flood

of I-Am messages. When this feature is enabled, the router does not forward the broadcast I-Am messages to the MS/TP side.

Block Broadcast I-Am: Enable Disable

Advanced - Allowlist

This page can be used to restrict BACnet/IP traffic. Once the Allowlist feature is enabled, only the devices whose IP address is added are allowed access.

Whitelist:					Disable	
	w	hitelist	IP Add	ress		Enabled
	192	. 168	. 92	. 144		1
			-			
		-	-			
		-	-			
			-			
		-				
			-			
		-	-			
		-	-			



Status — MS/TP Driver

Item

Current MS/TP Driver Status:

BACnet MS/TP Line Discipline 2.24

Description

For Contemporary Controls to assist a customer with an MS/TP bus issue, information about the bus is available within the BASrouterLX. During a technical support call, the customer may be asked to supply the information from this status page. Although to the customer the information is confusing, it could be helpful to the staff at Contemporary Controls. What follows are short definitions of the types of data being stored on an ongoing basis. The status page is refreshed automatically.

Baud Rate: 76800	Confirms the baud rate of the MS/TP segment
SilenceTimer: 12	A counter indicating the amount of time between successive characters
Nmax_master: 127	The highest address of a master node as set by the router
Nmax_info_frames: 100	The maximum number of frames the router can send before a token pass
This_Station: 0	MAC address of the router
Next_Station: 67	The router's logical neighbour in the token pass
Poll_Station: 39	The last MAC address sent by the router in a poll-for-master sequence
RFSM State: 00 Idle	Receive frame state machine: current state
MNSM State: 01 Idle	Master node state machine: current state
Tturnaround: 1	Time between the end of a reception to the beginning of a transmission
PFM timeout: 30	Poll-for-master timeout setting
TP timeout: 85	Token-passing timeout setting
Event Count: 24	Number of received characters or error — used to detect activity
Rcv Count: 116482958	Receive frame counter
Rcv Error Count: 0	Receive frame error counter
RX Queue size: 0	Number of messages in the receive queue
TX Queue size: 0	Number of messages in the transmit queue
Trace Queue size: 1438	Background task related to Wireshark capture

Application Assistance

Contemporary Controls has produced an Application Guide that covers all its BACnet routers. Numerous network examples are provided with appropriate completed configuration screens to assist the installer on how best to apply BACnet routers in the field. It is available from the company website.

Status — MS/TP Traffic

The BASrouterLX has the ability to view MS/TP traffic from the Ethernet side of the router. This is a handy feature when verifying proper MS/TP network activity without the need of installing specialized interfacing hardware to the MS/TP bus. As a background task, the BASrouterLX continuously records the last 3900 messages sent over MS/TP — including both data and token passes. By pressing the **Generate MS/TP**

Wireshark File, those last 3900 messages are converted to a "pcap" format file for viewing by a Wireshark[®] protocol analyser. Once the conversion is made, pressing the *View MS/TP Traffic* button sends the captured file to the attached PC for Wireshark viewing. BACnet protocol decoding is built into this free but powerful protocol analyser.

	reshark 1 6 0 (C)/N Day 27502 from	a /true 1 6)]					
BACtrace.pcap [Wireshark 1.6.0 (SVN Rev 37592 from /trunk-1.6)] <u>File Edit View Go Capture Analyze Statistics Telephony Tools Internals Help</u>							
<u>File Edit view G</u> o	<u>Capture Analyze Statistics re</u>	iepnony <u>l</u> oois <u>i</u> nternai	s <u>H</u> eip				
	I I I I I I I I I I I I I I I I I I I						
Filter: Expression Clear Apply							
Time Source	Destination	Protocol	Length Info				
1 0x00	0x01	BACnet	9 BACnet MS/TP Poll For Maste	r			
2 0x00	0x02	BACnet	9 BACnet MS/TP Poll For Maste	r			
3 0x00	0x03	BACnet	9 BACnet MS/TP Poll For Maste	r			
4 0000	0.04	DACnot	O DACKAT MC/TD Dall Fam Macta				
			(72.1.1.)				
	es on wire (72 bits), 9						
	Dec 31, 2011 18:00:00	.266421120 Centra	al Standard Time				
	.266421120 seconds	-					
	rom previous captured						
_	rom previous displayed		-				
• · · · · · · · · · · · · · ·	reference or first fram	e: 0.000000000 se	econds				
Frame Number:	-						
	9 bytes (72 bits)						
	h: 9 bytes (72 bits)						
[Frame is mar	_						
[Frame is ign							
	frame: mstp]	Fac Master					
	Src (0), Dst (1), Poll	For Master					
Preamble 55: Preamble FF:							
Frame Type: Poll For Master (1)							
Destination Address: 1							
Source Address: 0							
Length: 0 ⊞ Header CRC: 0	vf5 [connoct]						
Heauer CRC: C	NID [CONNECT]						
0000 55 ff 01 0	1 00 00 00 f5 00		U				

Status — Foreign Device Table

Table or Screen Name

Foreign Device Table (FDT)

Description

This table automatically lists all foreign devices that have registered with this router. Information includes IP address, port number, time-to-live, and remaining time of each lease. Up to 147 entries can be accommodated.

Foreign Device Registrations:						
IP Address: Port	TTL	Remaining Time				
10.0.0.103:BAC0	300	143				

Data Sheet – BASrouterLX

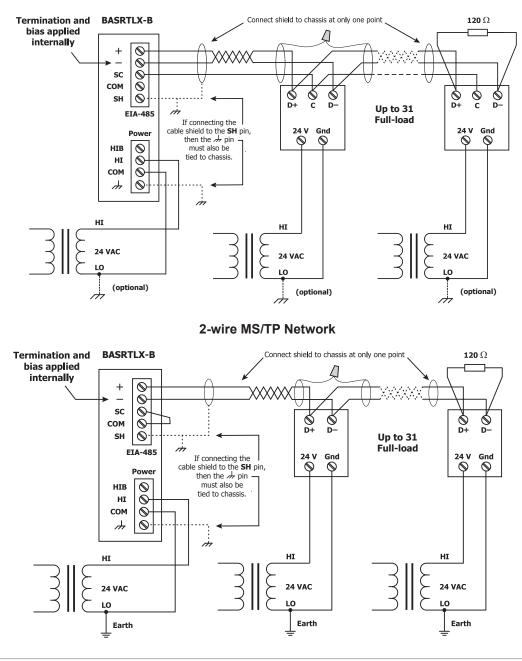
Protocol Implementation Conformance Statement (PICS)

BASroute High-Performance					
BACne	t Protocol Imple	mentation C	onformance s	Statement (Annex A)	
Date: Vendor Name: Product Name: Product Model Number: Applications Software Ve	BASrouterl BASRTLX-	rary Controls _X	, BASRTLX-B/P (Pan 1.2.0 BACnet Pr	el mount) otocol Revision: 7	
BACnet Building	vice Profile (Annex L): Workstation (B-OWS)			tion Specific Controller (B-ASC) ensor (B-SS)	
DS-RP-B Data Sharir DS-RPM-B Data Sha DS-WP-B Data Shari	ability Building Block S Ig — ReadProperty – A Ig — ReadProperty – B ring — ReadPropertyMult ng — WriteProperty – B ring — WritePropertyMul	DM-DD DM-DO iple – B DM-DC DM-RD tiple – B DM-R-E DM-LM	B-B Device Managem B-B Device Managem C-B Device Managem B Device Management		- B
		NM-RC	-B Network Managem	nt — List Manipulation – B ent — Router Control	
Able to transmit se Able to receive se Standard Object Types S	egmented messages N gmented messages N upported:	Vindow Size: Vindow Size:	-B Network Managem	ent — Router Control	
Able to transmit se Able to receive se Standard Object Types S Object Typ Device No optional properties	egmented messages W gmented messages W upported: e Supported s are supported. NOTE: T	Vindow Size: Vindow Size: Can Be Created No he above object is	B Network Managem		
Able to transmit so Able to receive se Standard Object Types S Object Type Device No optional properties appropriate network a Data Link Layer Options: ⊠ BACnet IP, (Anne: ⊠ BACNet IP, (Anne: ■ ANSI/ATA 878.1, I	egmented messages W gmented messages W upported: es Supported Search NOTE: T ill BACnet communication (x J) (x J), Foreign Device net (Clause 7) EIA-485 ARCNET (Clause ause 9), baud rate(s): 960	Vindow Size: Vindow Size: Can Be Created No he above object is no directed to the e 8), baud rate(s):	B Network Managem	Can Be Deleted Dynamically No the router. The router will pass to the Clause 9), baud rate(s): t, EIA 232 (Clause 10), baud rate(s): t, modem, (Clause 10), baud rate(s):	
Able to transmit so Able to receive se Standard Object Types S Device No optional properties appropriate network a Data Link Layer Options: BACnet IP, (Anne: BACnet IP, (Anne: BACnet IP, (Anne: ANSI/ATA 878.1, MS/TP master (Cl 57,600; 76,800; 115,2 Device Address Binding:	egmented messages W gmented messages W upported: e Supported s are supported. NOTE: T ill BACnet communication (x J) (x J), Foreign Device net (Clause 7) EIA-485 ARCNET (Clause ause 9), baud rate(s): 960 200	Vindow Size: Vindow Size: Can Be Created No he above object is not directed to the e 8), baud rate(s): 00; 19,200; 38,400;	B Network Managem	Can Be Deleted Dynamically No the router. The router will pass to the Clause 9), baud rate(s): t, EIA 232 (Clause 10), baud rate(s): t, modem, (Clause 10), baud rate(s):	r
Able to transmit so Able to receive se Standard Object Types S Device No optional properties appropriate network a Data Link Layer Options: BACnet IP, (Anne: BACnet IP, (Anne: ISO 8802-3, Ether ANSI/ATA 878.1, I MS/TP master (CI 57,600; 76,800; 115,2 Device Address Binding: Is static device bindlin devices.) Yes Networking Options: Annex H, BACnet BACnet/IP Broadd	egmented messages W gmented messages W upported: es Supported NOTE: T ill BACnet communication (x J) (x J), Foreign Device net (Clause 7) EIA-485 ARCNET (Clause ause 9), baud rate(s): 960 200 g supported? (This is curr	Vindow Size: Vindow Size: Can Be Created No he above object is not directed to th e 8), baud rate(s): 00; 19,200; 38,400; rently necessary fo t/IP, ISO 8802-3, a (BBMD)	B Network Managem	Can Be Deleted Dynamically No the router. The router will pass to the Clause 9), baud rate(s): ; EIA 232 (Clause 10), baud rate(s): t, modem, (Clause 10), baud rate(s): use 11), medium:	r
Able to receive se Standard Object Types S Object Type Device No optional properties appropriate network a Data Link Layer Options: BACnet IP, (Anne: BACnet IP, (Anne: BACnet IP, (Anne: ISO 8802-3, Ether ANSI/ATA 878.1, 1 MS/TP master (Cl 57,600; 76,800; 115,2 Device Address Binding: Is static device bindin devices.) Yes Networking Options: Annex H, BACnet BACnet/IP Broadc Does the BBMD Character Sets Supporte	egmented messages W gmented messages W upported: e Supported s are supported. NOTE: T III BACnet communication (), J), Foreign Device net (Clause 7) EIA-485 ARCNET (Clause ause 9), baud rate(s): 960 200 g supported? (This is curr □ No - routing between BACnet Tunnelling Router over IF ast Management Device support registrations by I d: multiple character sets dh	Vindow Size: Vindow Size: Can Be Created No he above object is not directed to th e 8), baud rate(s): 00; 19,200; 38,400; rently necessary fo t/IP, ISO 8802-3, a (BBMD) Foreign Devices? Des not imply that the theorem	B Network Managem Dynamically directly supported on t e router. MS/TP slave (Point-To-Point Point-To-Point DonTalk, (Clau Other: r two-way communicat and MS/TP Yes No	Can Be Deleted Dynamically No the router. The router will pass to the Clause 9), baud rate(s): t, EIA 232 (Clause 10), baud rate(s): t, modem, (Clause 10), baud rate(s): ise 11), medium: tion with MS/TP slaves and certain othe ed simultaneously. 9-1	r

Wiring Diagrams

Since the product incorporates a half-wave rectifier circuit, it can share the same 24 VAC power with other half-wave rectified devices. It can also be powered from a 24 VDC source. A redundant power connection exists for back-up power schemes.

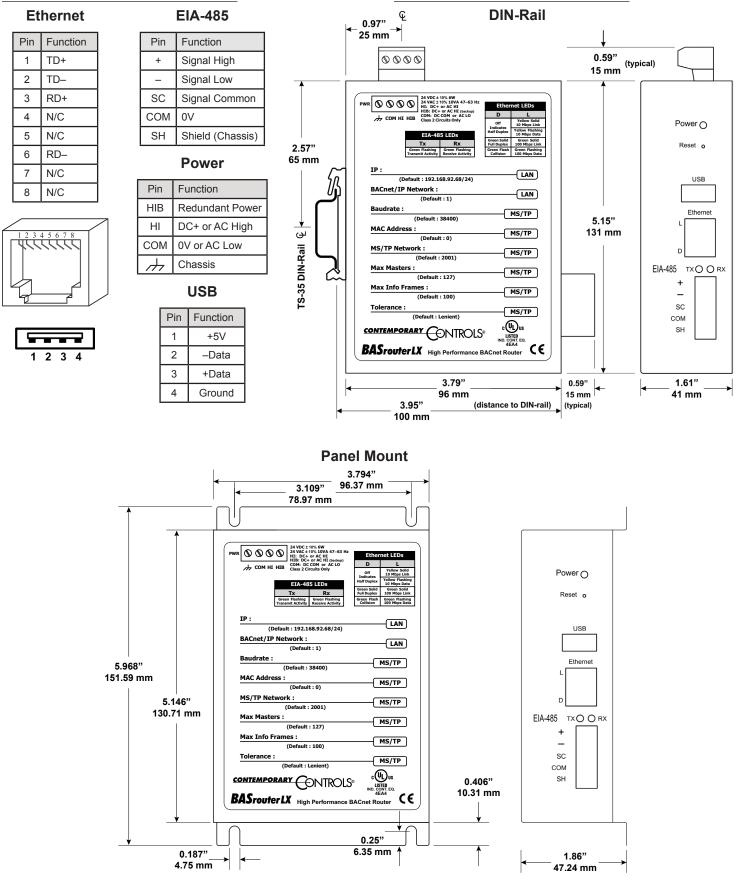
The product incorporates a 3-wire optically-isolated EIA-485 interface for the serial connection, allowing better circuit protection and noise immunity. To connect to other 3-wire devices simply make a one-to-one connection to the other devices. But when connecting to 2-wire non-isolated devices, the signal common (SC) on the product must share the reference used by the 2-wire devices. This is accomplished by tying the SC pin to COM on the product and by grounding the low-side of each power supply on all connected devices. In this way all EIA-485 transceivers share the same earth reference. Notice that the SC pin is signal common and not a shield pin. For shield connections, use the SH pin. Far-end external termination is required as shown. Near-end bias and termination are internally supplied within the product.



3-wire MS/TP Network

Connector Pin Assignments

Mechanical Drawing



Specifications

Power Requirements 24 VAC ±10% 10 VA 47–63 Hz or 24 VDC			±10% 6 W			
Operating Temperature	0°C to 60°C					
Storage Temperature	−40°C to 85°C					
Relative Humidity	10–95%, non-condensing					
Protection	IP30					
USB Port	USB 2.0, Type A					
Communication Compliance Protocols supported Data rate Physical layer Cable length (max) Port connector	tionEtherneteIEEE 802.3supportedBACnet/IP10 Mbps, 100 Mbpsyer10BASE-T, 100BASE-TXth (max)100 m		<i>EIA-485</i> ANSI/ASHRAE 135 (ISO 16484-5) BACnet MS/TP 9.6, 19.2, 38.4, 57.6, 76.8, 115.2 kbps EIA-485, 3-wire isolated 1200 m (or 1000 m if using 115.2 kbps) 5-pin removable terminal			
LEDs	<i>L (Link)</i> Green = 100 Mbps Yellow = 10 Mbps Flash = activity	D (Duplex) Green = Full-duplex Off = Half-duplex Flash = Collision	Tx Green = activity	<i>Rx</i> Green = activity RoHS✓		
Regulatory Compliance CE Mark; CFR 47, Part 15 Class A; RoHS UL 508, C22.2 No. 142-M1987		LISTED IND. CONT. EQ. 4EA4	€ ⊚ 🕅			

Ordering Information

Model BASRTLX-B BASRTLX-B/P RoHS

Description

China

BASrouterLX High Performance BACnet Router DIN-Rail Mount BASrouterLX High Performance BACnet Router Panel Mount

United States

Contemporary Control Systems, Inc. 2431 Curtiss Street Downers Grove, IL 60515 USA

Tel: +1 630 963 7070 Fax:+1 630 963 0109

info@ccontrols.com

Contemporary Controls (Suzhou) Co. Ltd

19F, Metropolitan Towers, No.199 Shishan Road, Suzhou New District, 215009 China

Tel: +86 512 68095866 Fax: +86 512 68093760

info@ccontrols.com.cn

United Kingdom

Contemporary Controls Ltd 14 Bow Court Fletchworth Gate Coventry CV5 6SP United Kingdom

Tel: +44 (0)24 7641 3786 Fax:+44 (0)24 7641 3923

info@ccontrols.co.uk

Germany

Contemporary Controls GmbH Fuggerstraße 1 B 04158 Leipzig Germany

Tel: +49 341 520359 0 Fax: +49 341 520359 16

info@ccontrols.de

www.ccontrols.com

DS-BASRTBX0-AC1 July, 2020